### C400-NMNR

**Base Product** 



CNT-400 CNT® Jumper with interface types N Male and N Male Right Angle, variable length

#### **Product Classification**

**Product Type** Braided cable assembly

Product Brand CNT®
Product Series CNT-400

#### General Specifications

Attachment, Connector A Field attachment

Attachment, Connector B Field attachment

Body Style, Connector A Straight

Body Style, Connector B Right angle

Cable Family CNT-400

Interface, Connector A N Male

Interface, Connector B N Male

Specification Sheet Revision Level A

Variable Length For custom lengths, contact your local ANDREW representative

#### **Dimensions**

 Length
 0 m | 0 ft

 Nominal Size
 0.400 in

#### VSWR/Return Loss

Frequency Band VSWR Return Loss (dB)

**700–3000 MHz** 1.433 14.99

Jumper Assembly Sample Label





#### Regulatory Compliance/Certifications

Agency Classification

ISO 9001:2015 Designed, manufactured and/or distributed under this quality management system

#### Included Products

400APNM-C – Type N Male for CNT-400 braided cable 400BPNM-C – Type N Male for CNT-400 braided cable

400BPNR-C-Type N Male Right Angle for CNT-400 braided cable400BPNR-C-CR-Type N Male Right Angle for CNT-400 braided cable400BPNR-C-G-Type N Male Right Angle for CNT-400 braided cable400PNR-C-Type N Male Right Angle for CNT-400 braided cable

CNT-400 - CNT-400, CNT® 50 Ohm Braided Coaxial Cable, variable, black PE jacket

CNT-400-SFR - CNT-400-SFR, C CNT® 50 Ohm Braided Coaxial Cable, black non-halogenated, fire retardant

polyolefin jacket, B2ca S1a d0 a1 Compliant

CNT-400-W - CNT-400-W, CNT® 50 Ohm Braided Coaxial Cable, variable, white PE jacket



## 400APNM-C

#### Type N Male for CNT-400 braided cable

#### **Product Classification**

Product Type Braided cable connector

Product Brand CNT®

General Specifications

Body Style Straight

Inner Contact Attachment Method Captivated

Inner Contact PlatingGoldInterfaceN MaleOuter Contact Attachment MethodClamp

Outer Contact Plating Trimetal

**Dimensions** 

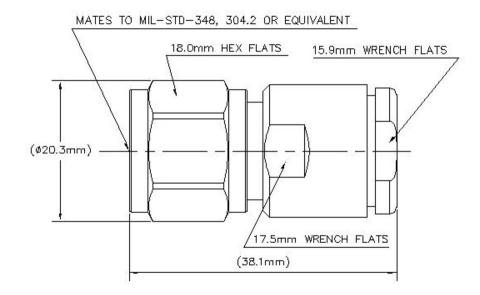
 Width
 20.25 mm | 0.797 in

 Length
 38.22 mm | 1.505 in

 Diameter
 20.25 mm | 0.797 in

Nominal Size 0.405 in

Outline Drawing



### **Electrical Specifications**

Insertion Loss, typical 0.05 dB **Cable Impedance** 50 ohm **Connector Impedance** 50 ohm 2500 V dc Test Voltage Inner Contact Resistance, maximum 1 m0hm Insulation Resistance, minimum 5000 MOhm 0 - 6000 MHz **Operating Frequency Band Outer Contact Resistance, maximum** 0.25 m0hm Peak Power, maximum 10 kW RF Operating Voltage, maximum (vrms) 707 V

### VSWR/Return Loss

Frequency Band	VSWR	Return Loss (dB)
0-3000 MHz	1.046	32.96
3000-6000 MHz	1.18	22

### Mechanical Specifications

Connector Retention Tensile Force330 N | 74.187 lbfConnector Retention Torque0.56 N-m | 4.956 in lb

ANDREW® an Amphenol company

### 400APNM-C

**Coupling Nut Proof Torque** 1.7 N-m | 15.046 in lb

**Coupling Nut Proof Torque Method** IEC 61169-16:9.3.6

**Coupling Nut Retention Force** 450 N | 101.164 lbf

**Coupling Nut Retention Force Method** IEC 61169-16:9.3.11

Interface Durability 500 cycles

**Interface Durability Method** IEC 61169-16:9.5

Mechanical Shock Test Method IEC 60068-2-27

#### **Environmental Specifications**

**Operating Temperature**  $-40 \,^{\circ}\text{C} \text{ to } +85 \,^{\circ}\text{C} \, (-40 \,^{\circ}\text{F to } +185 \,^{\circ}\text{F})$ 

Storage Temperature -65 °C to +125 °C (-85 °F to +257 °F)

**Attenuation, Ambient Temperature** 20 °C | 68 °F

**Average Power, Ambient Temperature** 40 °C | 104 °F

**Average Power, Inner Conductor Temperature** 100 °C | 212 °F

Climatic Sequence Test Method IEC 60068-1

**Corrosion Test Method** IEC 60068-2-11

Damp Heat Steady State Test Method IEC 60068-2-3

Immersion Depth 1 m

Immersion Test Mating Mated

**Immersion Test Method** IEC 60529:2001, IP68

Thermal Shock Test Method IEC 60068-2-14

Vibration Test Method IEC 60068-2-6

Packaging and Weights

**Weight, net** 47.08 g | 0.104 lb

### Regulatory Compliance/Certifications

#### Agency Classification

ISO 9001:2015 Designed, manufactured and/or distributed under this quality management system

REACH-SVHC Compliant as per SVHC revision on www.andrew.com/ProductCompliance

ROHS Compliant UK-ROHS Compliant



<sup>\*</sup> Footnotes

## 400APNM-C

**Insertion Loss, typical** 0.05√ freq (GHz) (not applicable for elliptical waveguide)

**Immersion Depth** Immersion at specified depth for 24 hours



### 400BPNM-C



#### Type N Male for CNT-400 braided cable

#### **Product Classification**

 Product Type
 Braided cable connector

 Product Brand
 CNT® | ConQuest®

### General Specifications

Body Style Straight
Inner Contact Attachment Method Captivated
Inner Contact Plating Silver
Interface N Male
Outer Contact Attachment Method Clamp

Dimensions

**Outer Contact Plating** 

 Width
 20.25 mm | 0.797 in

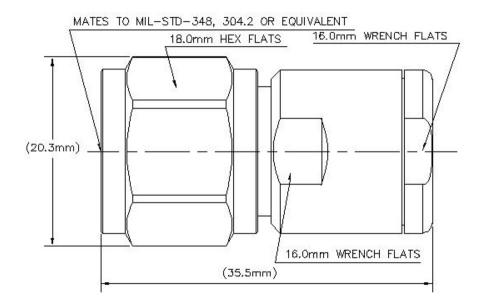
 Length
 35.48 mm | 13.397 in

 Diameter
 20.25 mm | 0.797 in

Trimetal

Nominal Size 0.405 in

### Outline Drawing



#### **Electrical Specifications**

Insertion Loss, typical 0.05 dB **Cable Impedance** 50 ohm **Connector Impedance** 50 ohm 2500 V dc Test Voltage Inner Contact Resistance, maximum 1 m0hm Insulation Resistance, minimum 5000 MOhm 0 - 6000 MHz **Operating Frequency Band Outer Contact Resistance, maximum** 0.25 m0hm Peak Power, maximum 10 kW RF Operating Voltage, maximum (vrms) 707 V

#### VSWR/Return Loss

Frequency Band	VSWR	Return Loss (dB)
0-3000 MHz	1.046	32.96
3000-6000 MHz	1.18	22

### Mechanical Specifications

Connector Retention Tensile Force330 N | 74.187 lbfConnector Retention Torque0.56 N-m | 4.956 in lb

ANDREW® an Amphenol company

### 400BPNM-C

**Coupling Nut Proof Torque** 1.7 N-m | 15.046 in lb

**Coupling Nut Proof Torque Method** IEC 61169-16:9.3.6

**Coupling Nut Retention Force** 450 N | 101.164 lbf

**Coupling Nut Retention Force Method** IEC 61169-16:9.3.11

Interface Durability 500 cycles

Interface Durability Method IEC 61169-16:9.5

Mechanical Shock Test Method IEC 60068-2-27

#### **Environmental Specifications**

**Operating Temperature**  $-40 \, ^{\circ}\text{C} \text{ to } +85 \, ^{\circ}\text{C} \, (-40 \, ^{\circ}\text{F to } +185 \, ^{\circ}\text{F})$ 

**Storage Temperature**  $-65 \,^{\circ}\text{C}$  to  $+125 \,^{\circ}\text{C}$  (-85  $^{\circ}\text{F}$  to  $+257 \,^{\circ}\text{F}$ )

**Attenuation, Ambient Temperature** 20 °C | 68 °F

**Average Power, Ambient Temperature** 40 °C | 104 °F

**Average Power, Inner Conductor Temperature** 100 °C | 212 °F

Climatic Sequence Test Method IEC 60068-1

**Corrosion Test Method** IEC 60068-2-11

**Damp Heat Steady State Test Method** IEC 60068-2-3

**Immersion Depth** 1 m

Immersion Test Mating Mated

Immersion Test Method IEC 60529:2001, IP68

Thermal Shock Test Method IEC 60068-2-14

Vibration Test Method IEC 60068-2-6

Packaging and Weights

**Weight, net** 37.55 g | 0.083 lb

### Regulatory Compliance/Certifications

#### Agency Classification

CHINA-ROHS Below maximum concentration value

ISO 9001:2015 Designed, manufactured and/or distributed under this quality management system

REACH-SVHC Compliant as per SVHC revision on www.andrew.com/ProductCompliance

ROHS Compliant UK-ROHS Compliant



## 400BPNM-C



#### \* Footnotes

**Insertion Loss, typical** 0.05√-freq (GHz) (not applicable for elliptical waveguide)

**Immersion Depth** Immersion at specified depth for 24 hours





#### Type N Male Right Angle for CNT-400 braided cable

#### **Product Classification**

 Product Type
 Braided cable connector

 Product Brand
 CNT® | ConQuest®

### General Specifications

 Body Style
 Right angle

 Inner Contact Attachment Method
 Captivated

 Inner Contact Plating
 Silver

 Interface
 N Male

 Outer Contact Attachment Method
 Clamp

 Outer Contact Plating
 Trimetal

#### **Dimensions**

 Height
 35.69 mm | 1.405 in

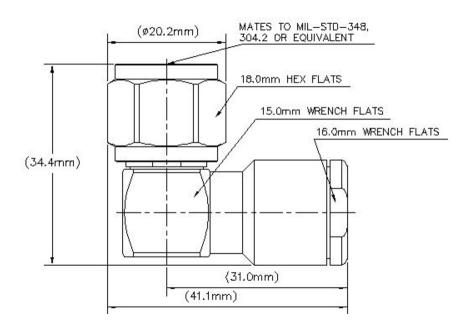
 Width
 22.33 mm | 0.879 in

 Length
 49.28 mm | 1.94 in

Nominal Size 0.405 in

### Outline Drawing





### **Electrical Specifications**

<b>Insertion Loss, typical</b> 0.05 dB	
Cable Impedance	50 ohm
Connector Impedance	50 ohm
dc Test Voltage	2500 V
Inner Contact Resistance, maximum	1 m0hm
Insulation Resistance, minimum	5000 MOhm
Operating Frequency Band	0 - 6000 MHz
Outer Contact Resistance, maximum	0.25 m0hm
Peak Power, maximum	10 kW
RF Operating Voltage, maximum (vrms)	707 V

#### VSWR/Return Loss

VSWR	Return Loss (dB)
1.064	30.18
1.171	22.08
	1.064

### Mechanical Specifications

Connector Retention Tensile Force330 N | 74.187 lbfConnector Retention Torque0.56 N-m | 4.956 in lb

ANDREW®
an Amphenol company

Coupling Nut Proof Torque1.7 N-m | 15.046 in lbCoupling Nut Proof Torque MethodIEC 61169-16:9.3.6

**Coupling Nut Retention Force** 450 N | 101.164 lbf

**Coupling Nut Retention Force Method** IEC 61169-16:9.3.11

Interface Durability 500 cycles

Interface Durability MethodIEC 61169-16:9.5Mechanical Shock Test MethodIEC 60068-2-27

#### **Environmental Specifications**

Operating Temperature  $-40 \,^{\circ}\text{C}$  to  $+85 \,^{\circ}\text{C}$  (-40  $^{\circ}\text{F}$  to  $+185 \,^{\circ}\text{F}$ )

Storage Temperature  $-65 \,^{\circ}\text{C}$  to  $+125 \,^{\circ}\text{C}$  (-85  $^{\circ}\text{F}$  to  $+257 \,^{\circ}\text{F}$ )

Attenuation, Ambient Temperature  $20 \, ^{\circ}\text{C} \mid 68 \, ^{\circ}\text{F}$ Average Power, Ambient Temperature  $40 \, ^{\circ}\text{C} \mid 104 \, ^{\circ}\text{F}$ 

Average Power, Inner Conductor Temperature 100  $^{\circ}$ C | 212  $^{\circ}$ F

Climatic Sequence Test Method IEC 60068-1

Corrosion Test Method IEC 60068-2-11

Damp Heat Steady State Test Method IEC 60068-2-3

Immersion Depth1 mImmersion Test MatingMated

**Immersion Test Method** IEC 60529:2001, IP68

Thermal Shock Test Method IEC 60068-2-14

Vibration Test Method IEC 60068-2-6

Packaging and Weights

**Weight, net** 135 g | 0.298 lb

### Regulatory Compliance/Certifications

Agency	Classification
CHINA-ROHS	Below maximum concentration value
ISO 9001:2015	Designed, manufactured and/or distributed under this quality management system
REACH-SVHC	Compliant as per SVHC revision on www.andrew.com/ProductCompliance
ROHS	Compliant
UK-ROHS	Compliant





#### \* Footnotes

**Insertion Loss, typical** 0.05√-freq (GHz) (not applicable for elliptical waveguide)

**Immersion Depth** Immersion at specified depth for 24 hours





#### Type N Male Right Angle for CNT-400 braided cable

#### **Product Classification**

 Product Type
 Braided cable connector

 Product Brand
 CNT® | ConQuest®

### General Specifications

Body Style Right angle
Inner Contact Attachment Method Captivated
Inner Contact Plating Silver
Interface N Male
Outer Contact Attachment Method Crimp
Outer Contact Plating Trimetal

#### **Dimensions**

 Height
 41.63 mm | 1.639 in

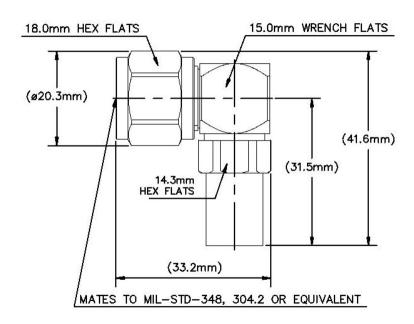
 Width
 20.25 mm | 0.797 in

 Length
 33.19 mm | 1.307 in

Nominal Size 0.405 in



### Outline Drawing



### **Electrical Specifications**

Insertion Loss, typical 0.05 dB **Cable Impedance** 50 ohm **Connector Impedance** 50 ohm dc Test Voltage 2500 V **Inner Contact Resistance, maximum** 1 m0hm Insulation Resistance, minimum 5000 MOhm 0 - 6000 MHz **Operating Frequency Band** 0.25 m0hm **Outer Contact Resistance, maximum** 10 kW Peak Power, maximum

#### VSWR/Return Loss

RF Operating Voltage, maximum (vrms)

Frequency Band VSWR Return Loss (dB)

**0–3000 MHz** 1.064 30.18



707 V

3000-6000 MHz 22 08 1.171

Mechanical Specifications

**Connector Retention Tensile Force** 330 N | 74.187 lbf

**Connector Retention Torque** 0.56 N-m | 4.956 in lb

**Coupling Nut Proof Torque** 1.7 N-m | 15.046 in lb

**Coupling Nut Proof Torque Method** IEC 61169-16:9.3.6

450 N | 101.164 lbf **Coupling Nut Retention Force** 

**Coupling Nut Retention Force Method** IEC 61169-16:9.3.11

**Interface Durability** 500 cycles

IEC 61169-16:9.5 **Interface Durability Method** 

**Mechanical Shock Test Method** IEC 60068-2-27

**Environmental Specifications** 

**Operating Temperature** -40 °C to +85 °C (-40 °F to +185 °F)

**Storage Temperature** -65 °C to +125 °C (-85 °F to +257 °F)

**Attenuation, Ambient Temperature** 20 °C | 68 °F

**Average Power, Ambient Temperature** 40 °C | 104 °F

**Average Power, Inner Conductor Temperature** 100 °C | 212 °F

**Climatic Sequence Test Method** IEC 60068-1

**Corrosion Test Method** IEC 60068-2-11

IEC 60068-2-3 **Damp Heat Steady State Test Method** 

**Thermal Shock Test Method** IEC 60068-2-14

Vibration Test Method IEC 60068-2-6

Packaging and Weights

Weight, net 53.42 g | 0.118 lb

#### Regulatory Compliance/Certifications

Classification

Agency CHINA-ROHS Below maximum concentration value ISO 9001:2015 Designed, manufactured and/or distributed under this quality management system **REACH-SVHC** Compliant as per SVHC revision on www.andrew.com/ProductCompliance

**ROHS** Compliant



**UK-ROHS** 

Compliant



\* Footnotes

**Insertion Loss, typical** 0.05√-freq (GHz) (not applicable for elliptical waveguide)



### 400BPNR-C-G

#### Type N Male Right Angle for CNT-400 braided cable

#### **Product Classification**

 Product Type
 Braided cable connector

 Product Brand
 CNT® | ConQuest®

General Specifications

Body Style Right angle Inner Contact Attachment Method Captivated

Inner Contact PlatingGoldInterfaceN MaleOuter Contact Attachment MethodClampOuter Contact PlatingTrimetal

**Dimensions** 

 Height
 35.69 mm | 1.405 in

 Width
 22.33 mm | 0.879 in

 Length
 49.28 mm | 1.94 in

Nominal Size 0.405 in

**Electrical Specifications** 

0.05 dB Insertion Loss, typical **Cable Impedance** 50 ohm **Connector Impedance** 50 ohm dc Test Voltage 2500 V Inner Contact Resistance, maximum 1 m0hm Insulation Resistance, minimum 5000 MOhm **Operating Frequency Band** 0 - 6000 MHz **Outer Contact Resistance, maximum** 0.25 m0hm Peak Power, maximum 10 kW RF Operating Voltage, maximum (vrms) 707 V

VSWR/Return Loss



### 400BPNR-C-G

Frequency Band VSWR Return Loss (dB)

**0–3000 MHz** 1.064 30.18 **3000–6000 MHz** 1.171 22.08

Mechanical Specifications

**Connector Retention Tensile Force** 330 N | 74.187 lbf

Connector Retention Torque0.56 N-m | 4.956 in lbCoupling Nut Proof Torque1.7 N-m | 15.046 in lb

Coupling Nut Proof Torque MethodIEC 61169-16:9.3.6Coupling Nut Retention Force450 N | 101.164 lbfCoupling Nut Retention Force MethodIEC 61169-16:9.3.11

Interface Durability 500 cycles

Interface Durability MethodIEC 61169-16:9.5Mechanical Shock Test MethodIEC 60068-2-27

#### **Environmental Specifications**

Operating Temperature  $-40 \,^{\circ}\text{C}$  to  $+85 \,^{\circ}\text{C}$  (-40  $^{\circ}\text{F}$  to  $+185 \,^{\circ}\text{F}$ )

Storage Temperature  $-65 \,^{\circ}\text{C}$  to  $+125 \,^{\circ}\text{C}$  (-85  $^{\circ}\text{F}$  to  $+257 \,^{\circ}\text{F}$ )

Attenuation, Ambient Temperature $20 \, ^{\circ}\text{C} \mid 68 \, ^{\circ}\text{F}$ Average Power, Ambient Temperature $40 \, ^{\circ}\text{C} \mid 104 \, ^{\circ}\text{F}$ Average Power, Inner Conductor Temperature $100 \, ^{\circ}\text{C} \mid 212 \, ^{\circ}\text{F}$ 

Climatic Sequence Test MethodIEC 60068-1Corrosion Test MethodIEC 60068-2-11Damp Heat Steady State Test MethodIEC 60068-2-3

Immersion Depth1 mImmersion Test MatingMated

**Immersion Test Method** IEC 60529:2001, IP68

Thermal Shock Test Method IEC 60068-2-14

Vibration Test Method IEC 60068-2-6

Packaging and Weights

**Weight, net** 135 g | 0.298 lb

Regulatory Compliance/Certifications



## 400BPNR-C-G

Agency Classification

ISO 9001:2015 Designed, manufactured and/or distributed under this quality management system

\* Footnotes

**Insertion Loss, typical** 0.05√ freq (GHz) (not applicable for elliptical waveguide)

**Immersion Depth** Immersion at specified depth for 24 hours

#### Type N Male Right Angle for CNT-400 braided cable

#### **Product Classification**

Product Type Braided cable connector

Product Brand CNT®

General Specifications

Body Style Right angle
Inner Contact Attachment Method Captivated

 Inner Contact Plating
 Silver

 Interface
 N Male

 Outer Contact Attachment Method
 Clamp

 Outer Contact Plating
 Silver

#### **Dimensions**

 Height
 35.69 mm | 1.405 in

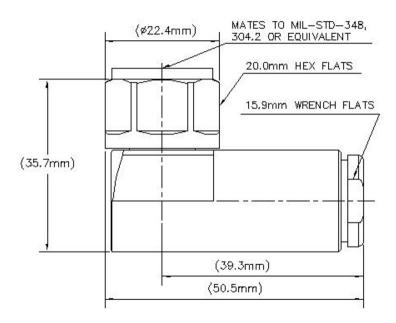
 Width
 22.33 mm | 0.879 in

 Length
 49.28 mm | 1.94 in

Nominal Size 0.405 in

### Outline Drawing





### **Electrical Specifications**

**Insertion Loss, typical** 0.05 dB

Average Power at Frequency 580.0 W @ 900 MHz

Cable Impedance50 ohmConnector Impedance50 ohmdc Test Voltage2500 VInner Contact Resistance, maximum1 mOhm

Insulation Resistance, minimum5000 MOhmOperating Frequency Band0 - 6000 MHzOuter Contact Resistance, maximum0.25 mOhm

Peak Power, maximum 10 kW RF Operating Voltage, maximum (vrms) 707 V

### VSWR/Return Loss

Frequency Band	VSWR	Return Loss (dB)
0-3000 MHz	1.064	30.18

**3000–6000 MHz** 1.171 22.08

Mechanical Specifications

**Connector Retention Tensile Force** 330 N | 74.187 lbf

ANDREW® an Amphenol company

**Connector Retention Torque** 0.56 N-m | 4.956 in lb | 0.75 N-m | 6.638 in lb

Coupling Nut Proof Torque1.7 N-m | 15.046 in lbCoupling Nut Proof Torque MethodIEC 61169-16:9.3.6Coupling Nut Retention Force450 N | 101.164 lbf

**Coupling Nut Retention Force Method**IEC 61169-16:9.3.11

Interface Durability 500 cycles

Interface Durability MethodIEC 61169-16:9.5Mechanical Shock Test MethodIEC 60068-2-27

#### **Environmental Specifications**

Operating Temperature  $-40 \,^{\circ}\text{C}$  to  $+85 \,^{\circ}\text{C}$  (-40  $^{\circ}\text{F}$  to  $+185 \,^{\circ}\text{F}$ )

Storage Temperature  $-65 \,^{\circ}\text{C}$  to  $+125 \,^{\circ}\text{C}$  (-85  $^{\circ}\text{F}$  to  $+257 \,^{\circ}\text{F}$ )

Attenuation, Ambient Temperature20 °C | 68 °FAverage Power, Ambient Temperature40 °C | 104 °FAverage Power, Inner Conductor Temperature100 °C | 212 °F

Climatic Sequence Test Method IEC 60068-1

Corrosion Test Method IEC 60068-2-11

Damp Heat Steady State Test Method IEC 60068-2-3

Immersion Depth1 mImmersion Test MatingMated

**Immersion Test Method** IEC 60529:2001, IP68

Thermal Shock Test Method IEC 60068-2-14

Vibration Test Method IEC 60068-2-6

Packaging and Weights

**Weight, net** 135 g | 0.298 lb

### Regulatory Compliance/Certifications

Agency	Classification
CHINA-ROHS	Below maximum concentration value
ISO 9001:2015	Designed, manufactured and/or distributed under this quality management system
REACH-SVHC	Compliant as per SVHC revision on www.andrew.com/ProductCompliance
ROHS	Compliant



**UK-ROHS** 

Compliant



### \* Footnotes

**Insertion Loss, typical** 0.05√ freq (GHz) (not applicable for elliptical waveguide)

**Immersion Depth** Immersion at specified depth for 24 hours





CNT-400, CNT® 50 Ohm Braided Coaxial Cable, variable, black PE jacket

#### **Product Classification**

Product Type Braided coaxial cable

Product Brand CNT®
Product Series CNT-400

#### General Specifications

Braid Coverage 90 %

Cable Type CNT-400

Jacket Color Black

#### Dimensions

 Diameter Over Dielectric
 7.24 mm | 0.285 in

 Diameter Over Jacket
 10.29 mm | 0.405 in

 Diameter Over Tape
 7.391 mm | 0.291 in

 Inner Conductor OD
 2.74 mm | 0.108 in

 Outer Conductor OD
 8.08 mm | 0.318 in

Nominal Size 0.400 in

#### **Electrical Specifications**

Cable Impedance 50 ohm

 $\textbf{Capacitance} \hspace{1.5cm} 78 \, \text{pF/m} \hspace{.2cm} | \hspace{.2cm} 23.774 \, \text{pF/ft}$ 

dc Resistance, Inner Conductor4.69 ohms/km | 1.43 ohms/kftdc Resistance, Outer Conductor5.61 ohms/km | 1.71 ohms/kft

dc Test Voltage 2500 V

Jacket Spark Test Voltage (rms) 4000 V

**Maximum Frequency** 16.2 GHz

**Operating Frequency Band** 30 – 6000 MHz

Peak Power 16 kW

ANDREW®
an Amphenol company

### CNT-400

Shielding Effectiveness 90 dB Velocity 85 %

Material Specifications

Braid Material Tinned copper

**Dielectric Material** Foam PE

Jacket Material Non-halogenated PE

Inner Conductor Material Copper-clad aluminum wire

Shield Tape Material Aluminum

Mechanical Specifications

Minimum Bend Radius, single Bend 25.4 mm | 1 in

 Tensile Strength
 73 kg | 160.937 lb

 Bending Moment
 0.7 N-m | 6.196 in lb

Flat Plate Crush Strength 0.7 kg/mm | 39.198 lb/in

**Environmental Specifications** 

Installation temperature -40 °C to +85 °C (-40 °F to +185 °F)

**Operating Temperature**  $-40 \,^{\circ}\text{C}$  to  $+85 \,^{\circ}\text{C}$  ( $-40 \,^{\circ}\text{F}$  to  $+185 \,^{\circ}\text{F}$ )

Storage Temperature -70 °C to +85 °C (-94 °F to +185 °F)

Packaging and Weights

**Cable weight** 0.1 kg/m | 0.067 lb/ft

Regulatory Compliance/Certifications

Agency Classification

CHINA-ROHS Below maximum concentration value

ISO 9001:2015 Designed, manufactured and/or distributed under this quality management system

REACH-SVHC Compliant as per SVHC revision on www.andrew.com/ProductCompliance

ROHS Compliant UK-ROHS Compliant





## CNT-400-SFR



CNT-400-SFR, C CNT® 50 Ohm Braided Coaxial Cable, black non-halogenated, fire retardant polyolefin jacket, B2ca S1a d0 a1 Compliant

#### Product Classification

Product Type Braided coaxial cable

Product Brand CNT®

Product Series CNT-400

General Specifications

Braid Coverage 90 %
Cable Type CNT-400
Jacket Color Black

**Dimensions** 

 Diameter Over Dielectric
 7.24 mm | 0.285 in

 Diameter Over Jacket
 10.29 mm | 0.405 in

 Diameter Over Tape
 7.391 mm | 0.291 in

 Inner Conductor OD
 2.74 mm | 0.108 in

 Outer Conductor OD
 8.08 mm | 0.318 in

 Nominal Size
 0.400 in

**Electrical Specifications** 

Cable Impedance 50 ohm

**Capacitance** 78 pF/m | 23.774 pF/ft

dc Resistance, Inner Conductor4.49 ohms/km | 1.369 ohms/kftdc Resistance, Outer Conductor5.61 ohms/km | 1.71 ohms/kft

dc Test Voltage2500 VJacket Spark Test Voltage (rms)4000 VMaximum Frequency16.2 GHz

**Operating Frequency Band** 30 – 6000 MHz

Peak Power 16 kW

ANDREW® an Amphenol company

### CNT-400-SFR

 $\begin{array}{lll} \textbf{Shielding Effectiveness} & 90 \text{ dB} \\ \textbf{Velocity} & 85 \, \% \\ \end{array}$ 

Material Specifications

Braid Material Tinned copper

**Dielectric Material** Foam PE

Jacket Material Non-halogenated, fire retardant polyolefin

Inner Conductor Material Copper-clad aluminum wire

Shield Tape Material Aluminum

Mechanical Specifications

Minimum Bend Radius, single Bend 25.4 mm | 1 in

 Tensile Strength
 73 kg | 160.937 lb

 Bending Moment
 0.7 N-m | 6.196 in lb

Flat Plate Crush Strength 0.7 kg/mm | 39.198 lb/in

#### **Environmental Specifications**

Installation temperature  $-40 \,^{\circ}\text{C}$  to  $+60 \,^{\circ}\text{C}$  ( $-40 \,^{\circ}\text{F}$  to  $+140 \,^{\circ}\text{F}$ )

Operating Temperature  $-40 \,^{\circ}\text{C}$  to  $+60 \,^{\circ}\text{C}$  ( $-40 \,^{\circ}\text{F}$  to  $+140 \,^{\circ}\text{F}$ )

Storage Temperature  $-40 \,^{\circ}\text{C}$  to  $+60 \,^{\circ}\text{C}$  ( $-40 \,^{\circ}\text{F}$  to  $+140 \,^{\circ}\text{F}$ )

EN50575 CPR Cable EuroClass Fire PerformanceB2caEN50575 CPR Cable EuroClass Smoke Rating\$1aEN50575 CPR Cable EuroClass Droplets Ratingd0EN50575 CPR Cable EuroClass Acidity Ratinga1

Smoke Index Test Method IEC 61034

Toxicity Index Test Method IEC 60754-2

Packaging and Weights

**Cable weight** 0.1 kg/m | 0.067 lb/ft

### Regulatory Compliance/Certifications

Agency Classification

CENELEC EN 50575 compliant, Declaration of Performance (DoP) available

ISO 9001:2015 Designed, manufactured and/or distributed under this quality management system

ANDREW® an Amphenol company

# <u>CNT</u>-400-SFR





CNT-400-W, CNT® 50 Ohm Braided Coaxial Cable, variable, white PE jacket



#### **Product Classification**

Product Type Braided coaxial cable

Product Brand CNT®
Product Series CNT-400

#### General Specifications

Braid Coverage 90 %

Cable Type CNT-400

Jacket Color White

#### **Dimensions**

 Diameter Over Dielectric
 7.24 mm | 0.285 in

 Diameter Over Jacket
 10.29 mm | 0.405 in

 Diameter Over Tape
 7.391 mm | 0.291 in

 Inner Conductor OD
 2.74 mm | 0.108 in

 Outer Conductor OD
 8.08 mm | 0.318 in

 Nominal Size
 0.400 in

### Electrical Specifications

Cable Impedance 50 ohm

**Capacitance** 78 pF/m | 23.774 pF/ft

dc Resistance, Inner Conductor4.69 ohms/km | 1.43 ohms/kftdc Resistance, Outer Conductor5.61 ohms/km | 1.71 ohms/kft

dc Test Voltage 2500 VJacket Spark Test Voltage (rms) 4000 V



### CNT-400-W

Maximum Frequency 16.2 GHz

Operating Frequency Band 30 – 6000 MHz

Peak Power16 kWShielding Effectiveness90 dBVelocity85 %

Material Specifications

Braid Material Tinned copper

**Dielectric Material** Foam PE

**Jacket Material** Non-halogenated PE

Inner Conductor Material Copper-clad aluminum wire

Shield Tape Material Aluminum

Mechanical Specifications

Minimum Bend Radius, single Bend25.4 mm | 1 inTensile Strength73 kg | 160.937 lbBending Moment0.7 N-m | 6.196 in lb

Flat Plate Crush Strength 0.7 kg/mm | 39.198 lb/in

**Environmental Specifications** 

Installation temperature  $-40 \,^{\circ}\text{C}$  to  $+85 \,^{\circ}\text{C}$  (-40  $^{\circ}\text{F}$  to  $+185 \,^{\circ}\text{F}$ )

Operating Temperature  $-40 \,^{\circ}\text{C}$  to  $+85 \,^{\circ}\text{C}$  (-40  $^{\circ}\text{F}$  to  $+185 \,^{\circ}\text{F}$ )

Storage Temperature  $-70 \,^{\circ}\text{C}$  to  $+85 \,^{\circ}\text{C}$  (-94  $^{\circ}\text{F}$  to  $+185 \,^{\circ}\text{F}$ )

Packaging and Weights

**Cable weight** 0.1 kg/m | 0.067 lb/ft

Regulatory Compliance/Certifications

Agency Classification

ISO 9001:2015 Designed, manufactured and/or distributed under this quality management system

